

OPERATIONS & MAINTENANCE REPORT

PRESENTATION TO GCTD BOARD OF DIRECTORS

March 1, 2023



Operations & Maintenance

Maintenance Staff:

- 1 Fleet Manager
- 4 Maintenance Supervisors
- 10 Bus Mechanics
- 2 Facility Mechanics
- 8 Service Workers
- 2 Maintenance Material Specialists
- 2 Building Maintenance Workers
- 3 Facility Cleaners / Bus Sanitizers



GOLDCOAST TRANSIT

Operations Staff:

- Operations Manager
- 10 Operations Supervisors
- 2 Safety & Training Supervisors

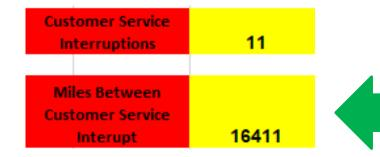
125 Bus Operators

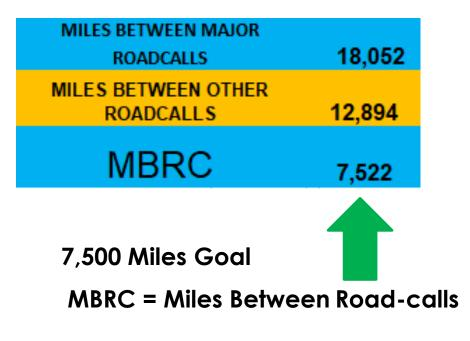


GCTD January 2023 K.P.I. Key Performance Indicators



TOTAL MILES	180,519
TOTAL ROADCALLS	24
MAJOR ROADCALLS	24
TOTAL	10
OTHER ROADCALLS TOTAL	14
MECHANIC DISPATCHED	
ROADCALLS	0
TOTAL BUS TRADES	21
SERVICE INTERUPTIONS	11
BUSES TOWED	0





Customer Service Interruptions are delays to GCTD customers of 5 minutes or more

10,000 Miles Goal

Maintenance KPI Process



BUS TRADE FORM								
4074	Feb 28, 2023	730am	18/2304/0602	G Piñon				
Vehicle Number	Date of Issue	Time	Route/Run	Operations Supervisor				
Driver	Loca	ation	Pro	blem/Defect/Complaint				
Steve Johnson Yard Bus will go into gear but will not move.								
Did this incident cause the bus to run more than 5 minutes late? 🗵 Yes 🗌 No								
Did driver indicate that it was unsafe to continue? Xes No Authorized by: Luis								

155060	Observed
🗵 Brakes	Fare Box
Engine	Radio
🔲 Air Leak	A/C or Heater
Trans	Front Door
Electrical	🔲 Rear Door
Tire	Wiper/Wipe Blade
Amerex Light	Other Misc.
🔲 Fluid Leak	Bus Trade
🔲 Т-З	Relief Trade
🔲 T-3 Bio	🔲 In Route
ABS Light	End of Line Trade
🔲 Belt	ix In the Yard
🔲 Kneel WC Ramp	

Actio	on Determina	tion By Maintenance	l.
Work Order:			
Maintenance/Dispatch Sta	aff Decision:	Dispatch Mechan	ic 🔄 Bus Trade
Immediate Response:		🗌 Yes	🔲 No
Mechanic Assessment:			
Repaired:	Route	End of Trip	Tow
Complaint Valid:	Yes Major	☐ No ☐Other	
Explanation:			
Filled Out By:			
	Fleet Manag	er Determination	
Logged As:	Road Call	Other Road Call	Invalid

Maintenance KPI Process



					OPERATIONS	MAINTENANCE	PBOBLEM / DEFECT/	MECHANIC	BUS		INT. / CUSTOM	MAJOB		B CODU I	мало		MAJOR	MAJO	MAJOB					OTHE O	THE B	UNDER VABBAN	MECH	PART
ATE	BUS .	TIME	ROUTI	E DRIVER	SUPERVISOR	SUPERVISOR	COMPLAINT	DISPATCHED	ED	TRADE LOCATION	ER	BRAKES	E			TRANS			DOORS					HEAT M			HOURS	
/2/2022	4074	9:30AM	21	Jasso	Magana	Aspuria	T-3 Bio		1	Gonzales/Victoria																		
/3/2022	4047	2:20PM	6	Oaks	Gaeta	Aspuria	CEL and Buzzer on		1	Esplanade															1			
/3/2022	4046	7:25PM	6	Madrigal	Lopez	Arellano	T-3 Bio		1	VTC	1																	
1/4/2022	4052	7:00AM	16	Mitchell	Magana	Aspuria	Syncromatics no power		1	Wells center	1														1		0.25	
1/4/2022	3512	11:00AM	7	Annino	Fernando	Aspuria	CEL and Buzzer on		1	Oxnard College															1		2.75	\$298.3
1/4/2022	4061	1:45PM	11	Nicolas	Gaeta	Aspuria	Right turn signal stuck	1	1	VTC															1		2.25	\$49.76
1/4/2022	4054	5:30PM	6	Cadiz	Gaeta	Lincoln	T-3 Bio		1	OTC	1																	
1/5/2022	3510	8:57AM	23	Padilla	Flores	Aspuria	CEL and CTL on		1	Esplanade/Spur															1		0.25	
1/5/2022	4050	5:45PM	11	Hernandez	Lopez	Lincoln	Oil leak		1	Wells center	1					1											0.35	
1/6/2022	3512	7:50AM	2	Jasso	Gaeta	Murillo	CEL and Buzzer on		1	OTC															1			
1/8/2022	3504	8:30AM	23	Navarro	Magana	Murillo	Loud noise under bus	1	1	Oxnard/Forest Park	1									1								
1/8/2022	4045	7:15PM	11	Cadiz	Jillson	Arellano	Amerex/Farebox jammed \$		1	VTC	1									1								
/10/2022	4042	6:00AM	16	Leon	Magana	Tapia	Coolant leak	1	1	101/Victoria	1			1													3.3	\$94.23
/11/2022	3512	10:00AM	17	Morales	Fernando	Aspuria	CEL and Buzzer on		1	Rose/Gonzales	1		1															
/12/2022	4064	1:00PM	6	Galindo	Fernando	Tapia	W/c strap inop.		1	Esplanade															1			
/13/2022	4072	5:44PM	16	Starr	Barajas	Arellano	Coolant leak		1	Wells center															1		1.75	
/14/2022	4030	2:45PM	21	Martinez	Gaeta	Ayala	T-3 Bio		1	Victoria/Gonzales	1																	
/14/2022	4045	4:15PM	21	Escobar	Gaeta	Arellano	Rear door won't close		1	Centerpoint															1			
/16/2022	4061	5:44PM	16	Baca	Barajas	Lincoln	A/C not working		1	Telephone/Victoria														1			0.25	
/16/2022	4069	3:25PM	23	Meza	Barajas	Aspuria	CEL on and Buzzer		1	Esplanade															1	1	1.95	\$401.87
/19/2022	4054	3:08PM	6	Morales	Lopez	Tapia	Trans Light on		1	VTC															1		0.25	
/19/2022	3504	9:15AM	3	Hernandez	Flores	Tapia	Driver's seat air bag leak		1	Rose/CI	1									1								
/20/2022	4030	8:00AM	6	Jasso	Gaeta	Murillo	Lumbar support stuck		1	OTC															1		1	\$115.26
/20/2022	3515	9:20AM	8	Martinez	Gaeta	Murillo	Not building air pressure	1	1	OTC	1				1													
/20/2022	4056	1:00PM	6	Morales	Gaeta	Rubio	Broken Window		1	Ventura/Main																	1.5	\$363.42
/21/2022	4069	11:20AM	6	Thorp	Gaeta	Contreras	CEL and Buzzer on	1	1	Esplanade	1		1													1	3	
/21/2022	3500	5:00PM	3	Zavala	Gaeta	Arellano	Not printing transfers		1	OTC												1					0.25	
/22/2022	4071	8:30AM	16	Cruz	Flores	Aspuria	Farebox issues		1	VTC												1					0.25	
/22/2022	4047	12:30PM	6	Almaguer	Magana	Aspuria	Broken stop request cable		1	St John's															1			
/23/2022	4030	12:00PM	23	Annino	Fernando	Aspuria	Transfers not printing		1	Ventura/PV												1						
/23/2022	4046	2:30PM	21	Romero	Fernando	Rubio	Trans lightand buzzer on		1	Victoria/Gonzales															1			
/26/2022	3507	9:31AM	17	Padilla	Flores	Contreras	ABS light on	1	1	Rose/Gonzales															1		1.65	
/27/2022	4062	1:30PM	16	Aninno	Flores	Rubio	Coolant leak	1	1	Thompson/Seaward	1			1											1		10.95	\$37.68
/27/2022	4054	4:01PM	21	Alaniz	Lopez	Rubio	Trans Light on		1	Centerpoint															1		3	
/27/2022		6:00PM	15	Galvan	Lopez	Chandler	Coolant leak	1	1	St John's	1			1													2	\$24.10
/29/2022	4053	10:10AM	6	Ghazi	Magana	Aspuria	C/s rear outer flat tire	1	1	OTC	1							1									1.5	
/29/2022		11:30PM	6	Ghazi	Magana	Aspuria	Mirror broke off	1	1	Bristol/Hill																	2.75	
/30/2022	4066	10:30AM	4	Espinosa	Fernando	Aspuria	W/C ramp inop		1	St John's	1									1							0.5	
																									_			
							TOTALS	10	38		16	0	2	3	1	1	0	1	0	4	0	3	0	1	16 1	2	41.7	\$1.384.6

Maintenance Supervisor takes the bus trade form and logs information into the Road Call Tracking Sheet.

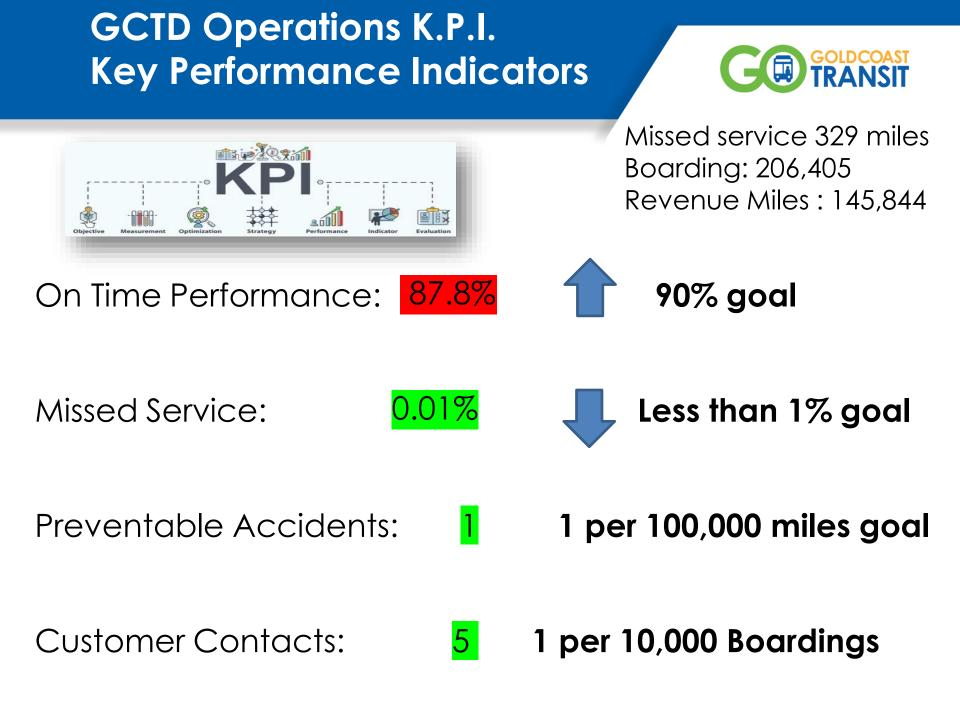
Maintenance KPI Process



Customer Service				MILES BETWEEN MAJOR			TOTAL MECHANIC HRS.	41.7
Interuptions	16	TOTAL REVENUE MILES	166,383	ROADCALLS	13,865			
Miles Between		TOTAL ROADCALLS	32	MILES BETWEEN OTHER ROADCALLS	8,319		MECHANIC COST TOTAL	\$ 2,502.00
Customer Service Interupt	10399	MAJOR ROADCALLS TOTAL	12	MBRC	5,199		TOTAL COST	
		OTHER ROADCALLS TOTAL	20				PARTS	\$ 1,384.6
		MECHANIC DISPATCHED ROADCALLS	10	BUS ROADCALL UNDER WARRANTY	2		PARTS & LABOR TOTAL COST	\$ 3,886.6
		TOTAL BUS TRADES	38				TOWING COST	\$ 250.0
		SERVICE INTERUPTIONS	16	MILES BETWEEN BUS TRADES	4378.5		IUTAL	3 2 30.0
		BUSES TOWED	1				BOADCALL	\$ 4,136.6

All data automatically populates fields which are then reported to the Board of Directors.

These KPI's provide valuable information that GCTD uses to improve service and react to maintenance issue trends.



Stormwater Reports



All stormwater reports for fiscal year 22-23 have been completed.



Dear Gold Coast Transit District,

The table(s) below provide the results of your storm-water runoff sampling in comparison to the California Industrial General Permit NALs. Please note that any sample results highlighted in red exceed the NAL for acceptable ranges.

pН	TSS	O&G
6 to 9	100	15
	pH 6 to 9	pri 100

beimpic at thorees	<u>.</u>		
DP#1A	7	2.2	< 2.8
DP#2A	7	1.4	< 2.8
11/8/2022 Avgs	N/A	1	0

Sample #2 - 12/2/2022

7	1.6	< 1.7
7	1.2	1.7
N/A	1	0.8
	7 7 N/A	7 1.2

Sample #3 - 1/5/2023

DP #1A	7	1.8	< 3.4
DP #2A	7	2.3	< 3.4
1/5/2023 Avgs	N/A	2	0

Sample #4 - 1/9/2023

DP #1A	7	1.5	< 3.4
DP #2A	7	1.2	4.6
1/9/2023 Avgs	N/A	1	2.3

	pН	TSS	O&G
CA IGP NAL's	6 to 9	100	15
Storm Water Year Averages	N/A	1	0.7

All stormwater reports showed that GCTD samples were in the acceptable ranges.

Thanks to GCTD maintenance and facility staff for keeping our buses and yard clean and safe.

Employees of the Quarter





- Maintenance:
- Administration:
- Operator:

Honorio Navarro / Service Worker I Michelle Jillson / Operations Supervisor Antonio Reza-Ocampo / Bus Operator



Zero-Emission Roll-Out Plan

Zero-Emission Bus Analysis



Did you know?

Starting in 2029, all new public transit buses bought in California must be zero-emission. Ojai has finished their ZEB plan. Ojai city council approved the plan last month, so we will jointly submit to the California Air Resource Board (CARB) later this month.



Ventura College Scheduled to Visit GCTD





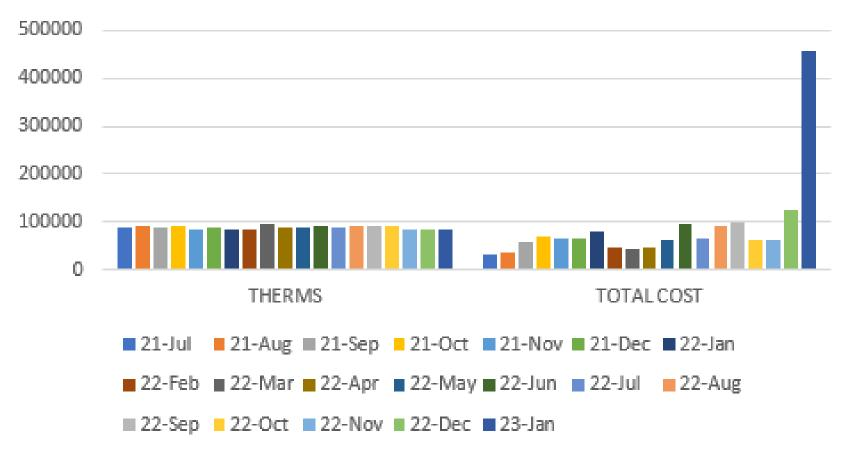
CNG Fuel Cost

DATE	PRICE	THERMS	TOTAL COST
21-Jul	0.426	87745	\$33,658.80
21-Aug	0.446	92453	\$37,109.80
21-Sep	0.679	87402	\$59,345.96
21-Oct	0.772	91074	\$70,309.13
21-Nov	0.764	85770	\$65,528.28
21-Dec	0.738	86288	\$63,680.54
22-Jan	0.984	83182	\$81,851.09
22-Feb	0.576	82689	\$47,628.86
22-Mar	0.462	94146	\$43,495.45
22-Apr	0.515	89267	\$45,927.87
22-May	0.696	88301	\$61,457.50
22-Jun	1.047	90125	\$94,360.88
22-Jul	0.755	87473	\$66,042.12
22-Aug	1.0065	92700	\$93,302.55
22-Sep	1.1025	90030	\$99,258.08
22-Oct	0.675	90407	\$61,024.73
22-Nov	0.727	84173	\$61,193.77
22-Dec	1.511	83502	\$126,171.52
23-Jan	5.4305	84182	\$457,150.35





CNG Cost





QUESTIONS?