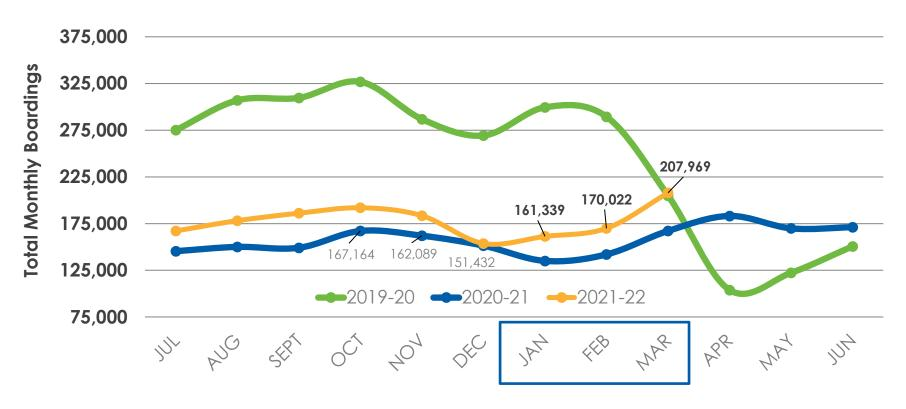
# Item 11: Fixed-Route & ACCESS Services 3<sup>rd</sup> Quarter Update

Presentation to the GCTD Board of Directors May 4, 2022





## Ridership by Month



FY 21-22 Quarter 3 Boardings: 539,331 (+21%)

FY 20-21 Quarter 3 Boardings: 444,257



## **Projects Underway**

#### Implementation of COVID-19 Recovery Plan

- Short Range Transit Plan (Strategy 7)
- Bus Stop Improvement Plan (Strategy 17)
- Low or No Emissions Application (Strategy 16)





#### Short Range Transit Plan – Scope of

#### Work to include:


- Review Current System & Performance
- Public Outreach & Input
- Assess Service Improvements/Expansion
  - **Express Services on** heavily traveled corridors
  - Feasibility of Downtown Ventura Transit Hub



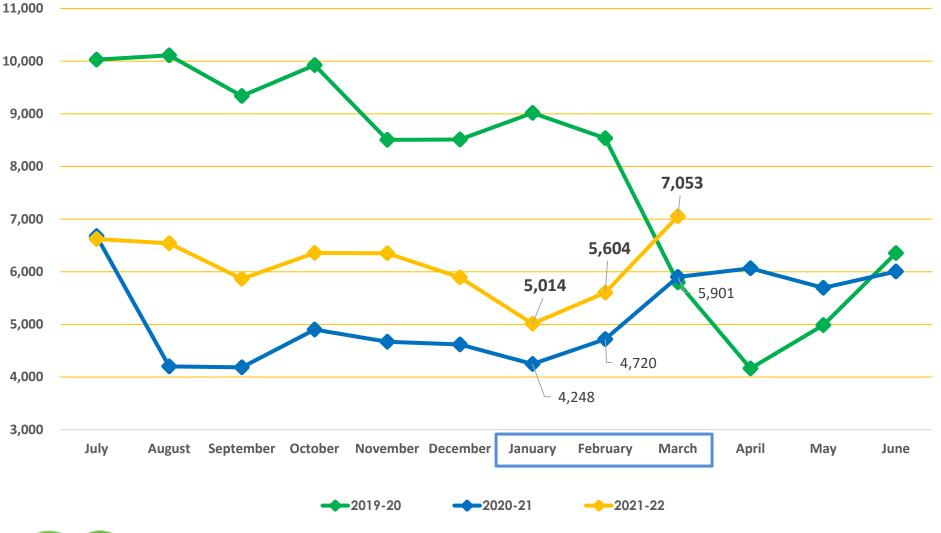


## **Questions?**





#### **Monthly Boardings**





FY 21-22 Quarter 3 Boardings: 17,761 (+19%)

FY 20-21 Quarter 3 Boardings: 14,864

## LNSR RIDERSHIP GROWING





#### **Transit Cooperative** Research Program

Sponsored by the Federal Transit Administration

ADA Paratransit and Other **Demand-Responsive Transportation** Services in Small to Midsized Transit Agencies



The National Academies of SCIENCES · ENGINEERING · MEDICINE TRANSPORTATION RESEARCH BOARD

## **SOLUTIONS** TO MEET GROWING DEMAND

## Synthesis Reviewed 11 Programs

Diverse geography, service models & size represented



### GO ACCESS FLEXIBLE SERVICES

- ADA/65+ Paratransit (GO ACCESS)
- Premium Direct (Service to Camarillo)
- Late Night Safe Rides (LNSR)
- · Health "Zones"
- JJC Hop
- Clean Microtransit (GO NOW Coming in 2022)

27 paratransit vehicles 4 am-midnight (7-Days) \$2-\$12 per ride (varies) 100K+ annual trips



## **Questions?**







